IDENTIFYING SECONDARY DATA SOURCES

DAY 2:THE SHARE PROJECT PCORITRAINING

CONSIDER THE SOURCE: UNITED STATES FEDERAL GOVERNMENT

The United States Federal government has multiple surveys that may be useful for your research, including:

- U.S. Decennial (10 year) Census
- The American Community Survey
- National Health and Nutrition Examination Survey (NHANES)
- Behavioral Risk Factor Surveillance System (BRFSS)
- Youth Risk Behavior Surveillance System

U.S. CENSUS DATA

The U.S. Census is a survey which happens every 10 years

- The census is a valuable source of data about people for the U.S. Government.
- It's a survey of (almost) all people in the country.
- It is representative at the national, state, city/town, and census tract levels.
- When we use census data for our study, it is a secondary source, however for the U.S. Government, it is a primary source.



Census Worker Outreach in Florida by Gettylmages: <a href="http://www.gettylmages.com/event/census-outreach-program-encourages-people-to-return-census-form-97873183#census-volunteers-gailalexander-and-charles-colebrook-visit-homes-as-picture-id98377490 License

CONSIDER THE SOURCE: STATE GOVERNMENT

The state also collects data, much of which is required by the federal government, this includes:

- Birth and Death data (vital statistics)
- Disease rates for many diseases including cancer, sexually transmitted infections
- Environmental data such as flooding patterns and weather

CONSIDER THE SOURCE: WHERE TO START

- U.S. Federal Government
 - HealthData.gov
 - CDC Wonder Birth, death, and health data https://wonder.cdc.gov/
 - US Department of Justice Bureau of Justice statistics http://www.bjs.gov/
- State Government
 - Visit the state health department website
- Large organizations and foundations
 - Kaiser Family Foundation http://kff.org/statedata/

HEALTHDATA.GOV

Welcome to HealthData.gov

This site is dedicated to making high value health data more accessible to entrepreneurs, researchers, and policy makers in the hopes of better health outcomes for all.

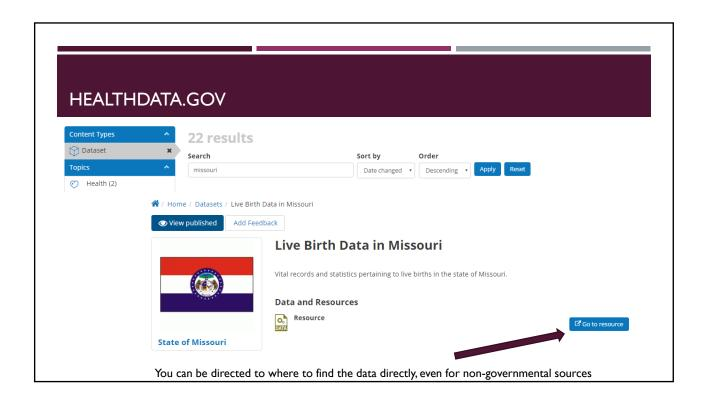
Learn More







- HealthData.Gov is a good place to start when looking for health and community level data.
- It is a searchable database of secondary data
- You will be surprised what you can find!





LIMITATIONS OF POPULATION-BASED SURVEYS TO STUDY JUSTICE-INVOVLED INDIVIDUALS AND FAMILIES



- There are several population-based studies in the community that aim to determine the prevalence or disease, however:
 - These surveys rarely ask about previous involvement with the justice system either for the individual or for family members
- This makes it difficult to understand health needs and disparities for community justice-involved individuals and families

CRIMINAL JUSTICE DATA SOURCES

- Population-based surveys on people involved in the Criminal Justice System (either themselves or their family) primarily come from two places:
 - I. Directly from the CJS
 - 2. Surveys with justice-related questions

DIRECTLY FROM THE CJS



- The Bureau of Justice Statistics (BJS) collects populationbased data from people who are *currently incarcerated*. But:
 - Little is known about these people after release
- The BJS.gov has all publications released since 1995 including
 - Mortality
 - Segregation or Solitary Confinement
 - Sexual violence

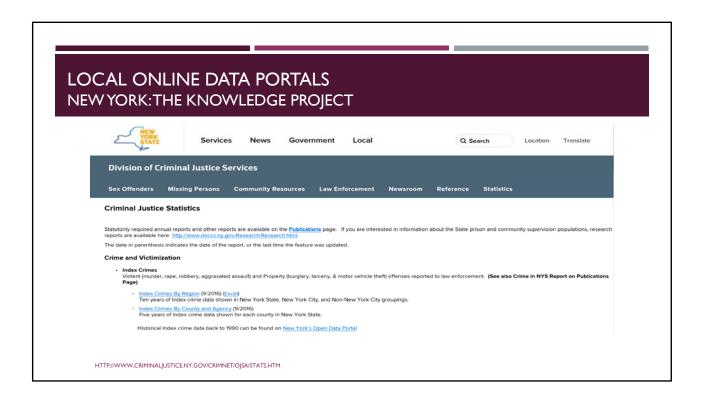
OTHER POPULATION-BASED SURVEYS



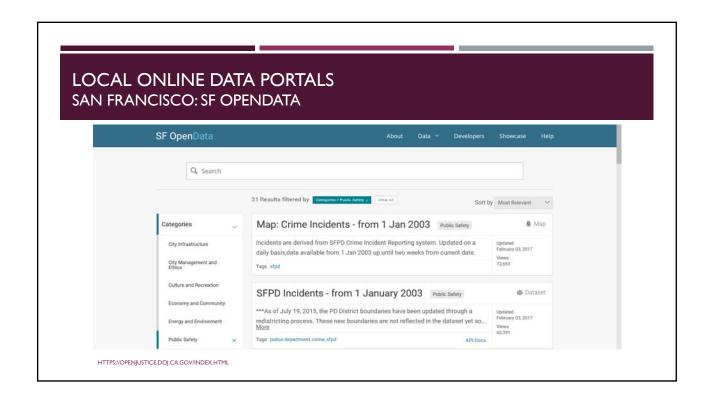
- The surveys that ask questions specifically about justiceinvolvement include:
 - Behavioral Risk Factor Surveillance System (BRFSS)
 - National Longitudinal Survey of Youth 1997 (NLSY97)
 - National Longitudinal Survey of Youth 1979 (NLSY79)
 - NLSY79 Child & Young Adult
 - National Survey on Drug Use and Health (NSDUH)
 - National Survey of Family Growth (NSFG)

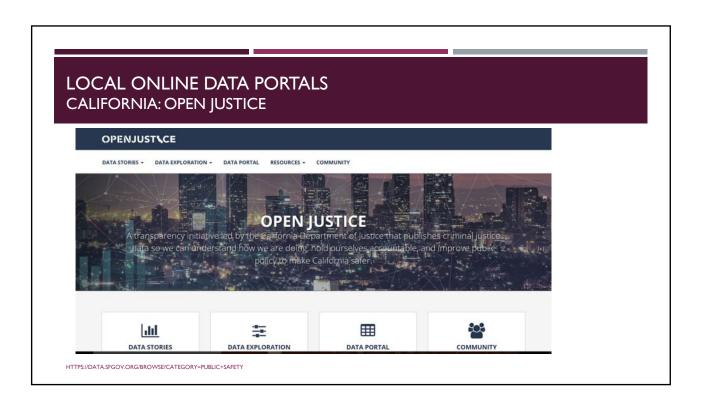
OTHER POPULATION-BASED SURVEYS


Survey	Objective	Justice-related Questions?
The National Survey of Family Growth (NSFG)	Describe families, fertility, and health	Yes Self – only for men Family – Only for partner
The Behavioral Risk Factor Surveillance System (BRFSS)	Collect state-level data on risk behaviors, chronic health conditions, and use of preventive services	Yes but not sufficient to determine recent or lifetime involvement
The National Longitudinal Surveys of Youth (NLSY) 97, 79, and 79 Child and Young Adult	Describe lifetime trends in labor market activity, health, and significant life events	Yes; Self – Lifetime arrest and charges
The National Survey on Drug Use and Health (NSDUH)	Provide national and state-level data on alcohol and drug use	Yes for self – lifetime and past year











UTILIZE THE TCN DATA PLATFORM

The TCN Data Platform has information and data that is likely to be specifically relevant to this work.



CONSIDER THE SOURCE: ACTIVITY

In groups - begin to identify sources of data to answer a research question that aligns with your interests or is specific to your city or state.

Try find at least one source data from:

- Start with HealthData.gov
- Check out the other websites to see if they collect information that is useful for you
- Use a search engine to look for publications on your topic
- A. See what data they use and if you can use it too
- Determine if there are barriers to accessing or using the data



Community



Health





National

State



FROM THE HEALTH D.A.T.A PROGRAM – DATA, ADVOCACY, AND TECHNICAL ASSISTANCE

 $\textbf{Curriculum:} \\ \underline{\textbf{http://healthpolicy.ucla.edu/programs/health-data/trainings/Pages/data-democracy.aspx} \\ \textbf{Photo:} \\ \underline{\textbf{http://healthpolicy.ucla.edu/Pages}} \\ \textbf{Photo:}$